# Quantum entanglement between an atom and a molecule

https://doi.org/10.1038/s41586-020-2257-1

Received: 12 December 2019

Accepted: 2 March 2020

Published online: 20 May 2020

Check for updates

Yiheng Lin<sup>1,2,3,4 \vee,</sup>, David R. Leibrandt<sup>2,5</sup>, Dietrich Leibfried<sup>2,5</sup> & Chin-wen Chou<sup>2</sup>

Conventional information processors convert information between different physical carriers for processing, storage and transmission. It seems plausible that quantum information will also be held by different physical carriers in applications such as tests of fundamental physics, quantum enhanced sensors and quantum information processing. Quantum controlled molecules, in particular, could transduce quantum information across a wide range of quantum bit (qubit) frequencies-from a few kilohertz for transitions within the same rotational manifold<sup>1</sup>, a few gigahertz for hyperfine transitions, a few terahertz for rotational transitions, to hundreds of terahertz for fundamental and overtone vibrational and electronic transitionspossibly all within the same molecule. Here we demonstrate entanglement between the rotational states of a <sup>40</sup>CaH<sup>+</sup> molecular ion and the internal states of a <sup>40</sup>Ca<sup>+</sup> atomic ion<sup>2</sup>. We extend methods used in quantum logic spectroscopy<sup>1,3</sup> for pure-state initialization, laser manipulation and state readout of the molecular ion. The quantum coherence of the Coulomb coupled motion between the atomic and molecular ions enables subsequent entangling manipulations. The qubit addressed in the molecule has a frequency of either 13.4 kilohertz<sup>1</sup> or 855 gigahertz<sup>3</sup>, highlighting the versatility of molecular qubits. Our work demonstrates how molecules can transduce quantum information between qubits with different frequencies to enable hybrid quantum systems. We anticipate that our method of quantum control and measurement of molecules will find applications in quantum information science, quantum sensors, fundamental and applied physics, and controlled quantum chemistry.

Quantum state control of atoms has enabled high-fidelity entangling gates for large-scale quantum computation<sup>4-6</sup>, quantum simulations<sup>7,8</sup> and multipartite entanglement generation<sup>9-12</sup>. By adding vibrational and rotational degrees of freedom, as well as coupling of multiple angular momenta to the internal state structure, molecules offer unique opportunities in quantum information processing<sup>13</sup>, precision measurements<sup>14-17</sup> and tests of fundamental physics<sup>18</sup>. Following ideas inspired by laser cooling, trapping and quantum state control of atoms, quantum control of molecules has made substantial progress. Cold atoms have been associated to produce cold molecular ensembles and single molecules<sup>19,20</sup>. Sub-Doppler laser cooling of the translational motion<sup>21</sup> and initialization of rotational and vibrational states of molecules<sup>22-24</sup> have been demonstrated, and dipolar and chemical interactions between molecules<sup>25-27</sup>, as well as resonant atom-molecule cold collisions<sup>28</sup>, have been explored. For trapped molecular ions, precision spectroscopy of rotational and vibrational energy levels has been demonstrated<sup>29,30</sup> and quantum logic spectroscopy (QLS)<sup>31</sup> has been introduced as an alternative to techniques pioneered on neutral atoms for state detection<sup>32,33</sup>, preparation and manipulation of molecular ions<sup>1</sup>.

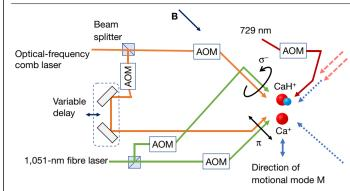
To fully realize the potential applications of molecules in quantum science, demonstration of entanglement involving an individually

controlled molecule is a necessary and critical step. Recent proposals suggest using neutral molecules and molecular ions to form qubits<sup>13,34,35</sup>, and explore their electric dipole moments for long-range interactions. Molecules can also facilitate the construction of a hybrid quantum system. For example, molecules with permanent electric dipole moments can serve as antennas for coupling to quantum systems of disparate nature at very different frequencies, including mechanical cantilevers<sup>36</sup> and microwave photons in a superconducting cavity<sup>37</sup>. For coupled atomic-molecular ion systems<sup>38</sup>, an atomic ion can also function as a means to prepare entangled states of several co-trapped molecular ions that can be used for quantum enhanced metrology and sensing over the wide frequency range covered by molecules. If control based on QLS can be extended to vibrational transitions and their overtones, a molecular ion can serve as a bridge to connect atomic ion qubits to many other systems, for example, electromagnetic radiation with frequency up to several hundred terahertz, which includes low-transmission-loss photonic (flying) qubits in the 1.5 µm-1.6 µm telecom wavelength range.

Here we leverage QLS to entangle different rotational levels of a molecular ion with an atomic ion, extending previous work<sup>1,3</sup> on molecular-state preparation, detection and single-qubit control. We trap a single molecular ion alongside a well controlled atomic ion.

<sup>1</sup>CAS Key Laboratory of Microscale Magnetic Resonance, Department of Modern Physics, University of Science and Technology of China, Hefei, China. <sup>2</sup>Time and Frequency Division, National Institute of Standards and Technology, Boulder, CO, USA. <sup>3</sup>Hefei National Laboratory for Physical Sciences at the Microscale, University of Science and Technology of China, Hefei, China. <sup>4</sup>Synergetic Innovation Center of Quantum Information and Quantum Physics, University of Science and Technology of China, Hefei, China. <sup>5</sup>Department of Physics, University of Colorado, Boulder, CO, USA. <sup>Se</sup>e-mail: yiheng@ustc.edu.cn

### Article



**Fig. 1** | **Schematic of the experiment.** Acousto-optic modulators (AOMs) are used to control the intensities, frequencies and relative phases of the light fields applied on the ions. Transitions between the |*S*⟩ and|*D*⟩ states of the <sup>40</sup>Ca<sup>+</sup> ion are driven by a laser at 729 nm (red solid line). Other laser beams, displayed on the right with dashed arrows, are used for cooling, manipulation and state detection of the <sup>40</sup>Ca<sup>+</sup> ion (see Methods). The molecule is manipulated by driving two-photon stimulated Raman transitions with two beams generated from a continuous-wave 1,051-nm fibre laser (green lines) and two beams generated by an optical-frequency-comb laser centred at -850 nm (orange lines). The pairs of beams are offset in frequency by two AOMs and polarized circularly ( $\sigma^-$ ) and linearly ( $\pi$ ). The  $\sigma^-$  beams are along the direction of the magnetic field (**B**), which is -45° from the line connecting the equilibrium locations of the ions. The variable delay is adjusted to ensure that the -40-fs pulses of the two beams from the frequency comb overlap temporally on the molecule. The direction of the motional mode M is along the line connecting the ion equilibrium positions.

The atom is used to laser-cool the coupled translational harmonic motion of the two ions, prepare a pure quantum state of the molecule<sup>1</sup> and serve as a high-fidelity qubit<sup>2</sup> in our entanglement demonstration. We then apply tailored laser pulse sequences to generate entangled states of the rotation of the molecular ion and the long-lived 411.0-THz (729 nm) electronic qubit of the atomic ion. We achieve an entangled-state fidelity of 0.87(3) for a molecular qubit within a rotational manifold with a frequency of ~13.4 kHz, and a fidelity of 0.76(3) for a qubit in different rotational manifolds with a much higher frequency of approximately 855 GHz (all uncertainties reported here are one standard deviation). In both cases, we obtain fidelities much greater than the threshold for genuine two-partite entanglement of 1/2 (ref. <sup>39</sup>). Our demonstration provides evidence that atoms can be entangled with various molecular rotational states, with their frequency differences spanning more than seven orders of magnitude.

In our experiments, a <sup>40</sup>Ca<sup>+</sup> atomic ion is co-trapped with a <sup>40</sup>CaH<sup>+</sup> molecular ion in a linear Paul trap<sup>1</sup> (see Fig. 1). A static external magnetic field **B** with magnitude ~0.36 mT provides a quantization axis. The Coulomb repulsion between the ions results in two normal modes of coupled harmonic motion along each of three orthogonal directions, with the two ions moving in phase or out of phase. These modes of coupled motion are cooled by applying lasers that are all near-resonant with transitions in the <sup>40</sup>Ca<sup>+</sup> ion<sup>40</sup> (see Methods). To transfer and manipulate quantum states of the co-trapped molecular ion by QLS<sup>31</sup>, we utilize the out-of-phase mode M at ~5.16 MHz along the direction connecting the equilibrium positions of the ions. The quantized state with *n* phonons (motional quanta) of this mode is denoted as  $|n\rangle_{M}$ . For ground-state cooling of the coupled motional modes and preparation of entangled states, in the <sup>40</sup>Ca<sup>+</sup> atom we use the ground electronic state  $|S\rangle \equiv |S_{1/2}, m_i = -1/2\rangle$  and a metastable excited state  $|D\rangle \equiv |D_{5/2}, m_i = -5/2\rangle$  with a lifetime of approximately 1 s (see Fig. 2a), where  $m_i$  is the quantum number of the component of the electronic angular momentum along **B**. These atomic qubit states are coupled by driving an electric quadrupole transition with a laser near 729 nm (see Fig. 1) and can be distinguished by state-dependent fluorescence detection (see Methods).

The molecule is in its  $\Sigma$  electronic and vibrational ground state at room temperature. The rotational eigenstates in the presence of **B** are denoted as  $[I, m, \xi]$ , where the non-negative integer *I* is the rotational angular momentum quantum number;  $m = m_l + m_l$  is the sum of the components of the rotational angular momentum  $(-J \le m_1 \le J)$  and the proton spin  $(m_i = \pm 1/2)$  along **B**; and  $\xi = \{+, -\}$  distinguishes the two eigenstates with the same m that are split in energy owing to the interaction between the rotational angular momentum and the nuclear spin, except for the stretch states with  $m = \pm (J + 1/2)$ , where  $\xi$  indicates the sign of m (ref.<sup>1</sup>). States within a rotational manifold with the same *I* are manipulated by driving stimulated Raman transitions with light fields from a fibre laser at 1,051 nm (ref.<sup>1</sup>), as schematically shown in Fig. 1. In particular, we can tune the frequency difference between these light fields to address and initialize a low-frequency molecular qubit composed of two states within the J = 2 manifold,  $|2, -3/2, -\rangle \equiv |-3/2\rangle$ and  $|2, -5/2, -\rangle \equiv |-5/2\rangle$ , with transition frequency ~13.4 kHz (see Fig. 2b).

We start the entanglement sequence by preparing the <sup>40</sup>CaH<sup>+</sup> ion in the  $|-3/2\rangle$  state in a probabilistic but heralded fashion<sup>1,3</sup> (also see Methods). Subsequently, we apply ground-state cooling and optical pumping on the <sup>40</sup>Ca<sup>+</sup> ion, ideally leaving the system in the state

$$|\Psi_0\rangle = |S\rangle|-3/2\rangle|0\rangle_{\mathsf{M}} \tag{1}$$

The target entangled state of the low-frequency molecular qubit with the atom has the form

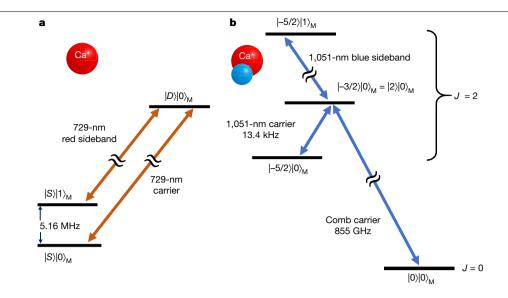
$$|\psi_{\rm l}\rangle = \frac{1}{\sqrt{2}} (|S\rangle| - 3/2\rangle + |D\rangle| - 5/2\rangle) \tag{2}$$

This state consists of a superposition in which the lower energy state of the atom and the higher energy state of the molecule are paired and vice versa. The entangled state  $|\psi_l\rangle$  therefore has odd parity. Starting with  $|\Psi_0\rangle$ , we drive a  $\pi/2$  pulse on the molecular Raman sideband transition  $|-3/2\rangle|0\rangle_M \leftrightarrow |-5/2\rangle|1\rangle_M$  (see Methods) to ideally prepare

$$|\Psi_{i}\rangle = \frac{1}{\sqrt{2}}|S\rangle(|-3/2\rangle|0\rangle_{M} + |-5/2\rangle|1\rangle_{M})$$
(3)

The intermediate state  $|\Psi_i\rangle$  is an entangled state between the molecular qubit and the mode of motion M. We transfer this entanglement from the motion to the <sup>40</sup>Ca<sup>+</sup> atom by driving a  $\pi$  pulse on its  $|S\rangle|I\rangle_M \leftrightarrow |D\rangle|O\rangle_M$  sideband transition. This pulse of the 729-nm laser does not affect the  $|S\rangle|-3/2\rangle|O\rangle_M$  component of  $|\Psi_i\rangle$ , whereas the  $|S\rangle|-5/2\rangle|I\rangle_M$  component ends in the state  $|D\rangle|-5/2\rangle|O\rangle_M$ . In this way, the final motional state  $|O\rangle_M$  is a common factor of both components of the superposition that multiplies the desired entangled state  $|\psi_i\rangle$  of the atom and the molecule. We start the pulse sequence on the molecule, which has zero electron spin and therefore a weak dependence of its energy levels on the external magnetic field, to reduce effects of the relatively short (-1 ms) coherence time of the <sup>40</sup>Ca<sup>+</sup> qubit, which is limited by electron-spin couplings to magnetic-field fluctuations in our setup.

We characterize the entangled state with measurements of the state populations  $P_{\zeta}$  (the probability of finding the atom and the molecule in the state  $|\zeta\rangle$ ) within the four-state subspace  $\{|S\rangle|-5/2\rangle$ ,  $|D\rangle|-3/2\rangle$ ,  $|S\rangle|-3/2\rangle$ ,  $|D\rangle|-5/2\rangle$  of the atom and the molecule, and by characterizing the coherence between the states<sup>41</sup>. We determine  $P_{\zeta}$  by applying state-dependent fluorescence detection on the atomic states, and subsequently detecting the molecular states by transferring them to the atom via the motional mode M with quantum logic, all in the same experiment trial (see Methods). Repeating the sequence of entanglement generation, followed by atomic- and molecular-state detection, accumulates statistics for  $P_{\zeta}$ . The coherence of the entangled state can be characterized by applying an additional 'analysis'  $\pi/2$  pulse to the atomic qubit and a  $\pi/2$  pulse to the molecular qubit after the state is created, with a variable phase of  $\phi_a$  and  $-\phi_a$ ,



**Fig. 2**|**Energy levels and selected laser-driven transitions. a**, **b**, Energy levels and transitions are shown for the <sup>40</sup>Ca<sup>+</sup> atomic ion (**a**) and the <sup>40</sup>CaH<sup>+</sup> molecular ion (**b**). Here 'carrier' denotes transitions between ion states that do not change the state  $|n\rangle_{\rm M}$  of the out-of-phase motional mode M, whereas 'sideband'

transitions add or subtract one motional quantum for this mode and change the ion state. As described in more detail in the text,  $|S\rangle$  and  $|D\rangle$  are electronic states of the atom, and  $|-5/2\rangle$ ,  $|-3/2\rangle = |2\rangle$  and  $|0\rangle$  denote rotational states of the molecule.

respectively, relative to the pulses used during state creation<sup>41</sup>. This leads to interference between the superposition parts of the entangled state, which is reflected in the populations  $P_{\zeta}(\phi_a)$  observed after the  $\pi/2$  pulses. In particular, the parity

$$\Pi_{\rm I}(\phi_{\rm a}) = P_{S,-5/2}(\phi_{\rm a}) + P_{D,-3/2}(\phi_{\rm a}) - [P_{S,-3/2}(\phi_{\rm a}) + P_{D,-5/2}(\phi_{\rm a})]$$
(4)

oscillates as  $C\cos(2\phi_a + \phi_0)$ , where  $\phi_0$  is an offset in phase and  $C \ge 0$  is the observed contrast. The fidelity between the entangled state produced in the experiment and  $|\psi_1\rangle$  is then<sup>41</sup>

$$F_{\rm I} = \frac{1}{2} (P_{S,-3/2} + P_{D,-5/2} + C)$$

Figure 3a shows the observed parity signal (circles) plotted versus the analysis phase  $\phi_a$ , with on average -99 realizations of the entangled state at each phase (see Methods). The solid line is a cosine fit of  $Ccos(2\phi_a + \phi_0)$  to the observed parity fringe, with contrast C = 0.78(4). Along with the populations  $P_{S,-3/2} = 0.50(4)$  and  $P_{D,-5/2} = 0.45(4)$  obtained directly from 202 experimental realizations for state  $|\psi_i\rangle$  (without applying the analysis pulses), this yields a fidelity of  $F_1 = 0.87(3) > 0.5$ indicating bipartite entanglement<sup>39</sup>. This is a lower bound for the actual fidelity of the prepared state because it also includes the infidelity introduced by imperfect readout. Additional known reductions in entangled-state fidelity arise from imperfections in ground-state cooling, non-ideal initial molecular-state preparation into  $|-3/2\rangle$ , residual nonlinear coupling between different normal modes of motion, and off-resonant coupling to nearby transitions in the molecule.

To demonstrate the versatility of molecules, we also entangle the atom with a high-frequency molecular qubit composed of  $|2\rangle \equiv |2, -3/2, -\rangle = |-3/2\rangle$  (a state shared with the low-frequency qubit) and  $|0\rangle \equiv |0, -1/2, -\rangle$  with a transition frequency of -855 GHz (see Fig. 2b and Methods). The target atom-molecule entangled state in this case has the form

$$|\psi_{\rm h}\rangle = \frac{1}{\sqrt{2}}(|D\rangle|2\rangle + |S\rangle|0\rangle) \tag{5}$$

The lower energy states and the higher energy states of the two ions are paired, making  $|\psi_h\rangle$  an even-parity state. We manipulate the high-frequency molecular qubit using stimulated Raman transitions

induced by an optical-frequency comb, as described theoretically in refs. <sup>42,43</sup> and demonstrated experimentally in ref. <sup>3</sup>. The two beams originate from the same source, with the frequency of each beam shifted by an acousto-optic modulator to match the frequency differences of pairs of comb teeth with the transition frequency of the molecule to collectively drive the corresponding Raman transition (see Fig. 1 and Methods). After initial preparation of the system in the intermediate state  $|\Psi_i\rangle$ , we map  $|-3/2\rangle|0\rangle_M = |2\rangle|0\rangle_M$  to  $|0\rangle|0\rangle_M$  with a carrier  $\pi$  pulse of the comb laser, followed by a carrier  $\pi$  pulse from the 1,051-nm laser that maps  $|-5/2\rangle|1\rangle_M$  to  $|2\rangle|1\rangle_M$ . A subsequent  $|S\rangle|1\rangle_M \leftrightarrow |D\rangle|0\rangle_M$  sideband  $\pi$  pulse on the atom ideally prepares  $|\psi_p\rangle$ .

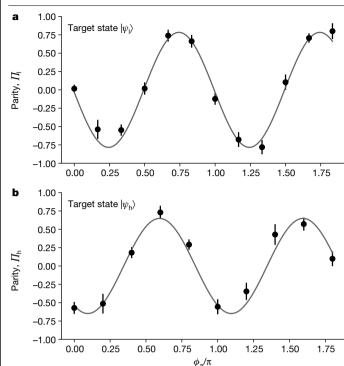
To quantify the fidelity  $F_h$  between  $|\psi_h\rangle$  and the experimentally realized entangled state with the high-frequency molecular qubit, population measurements are conducted in a similar way as for the entangled state involving the low-frequency molecular qubit. To find the contrast of the parity fringe, we need to apply a  $\pi/2$  pulse with the frequency comb to address the high-frequency molecular qubit (see Methods). By scanning the analysis phase  $\phi_a$  for the  $\pi/2$ pulse of the comb and for the 729-nm  $\pi/2$  pulse applied to the atom in equal steps with the same sign, we obtain the signal shown in Fig. 3b with

$$\Pi_{\rm h}(\phi_{\rm a}) = P_{S,0}(\phi_{\rm a}) + P_{D,2}(\phi_{\rm a}) - [P_{S,2}(\phi_{\rm a}) + P_{D,0}(\phi_{\rm a})]$$
(6)

The signs with which the phases of the analysis  $\pi/2$  pulses are scanned for the different entangled states arise from the opposite parity for the entangled components in the states  $|\psi_l\rangle$  and  $|\psi_h\rangle$  (see equations (2) and (5)), which highlights the nature of mixed-species entanglement and the versatility in molecular qubit states. A fit to the parity signal (fitted contrast of 0.65(5), with on average -79 realizations of  $|\psi_h\rangle$  per phase angle  $\phi_a$ ) together with population measurements ( $P_{5,0} = 0.47(2)$ and  $P_{D,2} = 0.40(2)$ , averaged over 491 realizations of  $|\psi_h\rangle$ ) yields  $F_h = 0.76(3)$ . We attribute the decrease in fidelity with respect to that of  $|\psi_l\rangle$  mainly to the finite coherence of the frequency comb and the larger number of imperfect operations in the pulse sequence used to produce  $|\psi_h\rangle$ .

Ways to improve the entanglement fidelity include better ground-state cooling and reducing the nonlinear cross-coupling between motional modes<sup>44,45</sup>. Qubit decoherence can cause deviation of the experimentally realized state from the target pure state

### Article



**Fig. 3** | **Parity measurements of the entangled states. a**, Parity fringe (see equation (4)) deduced from the measured populations after applying  $\pi/2$  pulses to the experimentally prepared entangled state  $|\psi_{l}\rangle$  of the atom and the low-frequency molecular qubit with frequency -13.4 kHz. The phase  $\phi_{a}$  is scanned using equal and opposite steps on the atomic and the molecular ions, respectively. We observe a sinusoidal parity fringe contrast of C = 0.78(4) from a least-squares fit to the data, weighted by their statistical standard deviation of the mean. b, Parity fringe (see equation (6)) deduced from the populations measured after applying  $\pi/2$  pulses to the experimentally realized entangled state  $|\psi_{h}\rangle$  of the atom and the high-frequency molecular qubit with frequency -855 GHz. Here  $\phi_{a}$  is scanned with equal steps on the two ions. We observe a parity fringe contrast of C = 0.65(5). The offsets of the initial phase  $\phi_{0}$  in both graphs are caused by residual Stark shifts induced by the 729-nm beam and the 1,051-nm beams (for **a**) and the comb beams (for **b**). Error bars denote one standard deviation from the mean.

and decoherence of the entangled states. The main cause of dephasing of the entangled states in our experiments is the variation of the <sup>40</sup>Ca<sup>+</sup> qubit frequency due to magnetic-field fluctuations. For the high-frequency molecular qubit, the few-millisecond coherence time of the frequency comb leads to a substantial loss in contrast of the parity curve and could be improved by several orders of magnitude with better control of the repetition rate<sup>46</sup>. A cryogenic ion trap would suppress blackbody radiation and further increase the lifetime and coherence time of molecular rotational states. At the same time, the vacuum would be greatly improved, reducing the rate of collisions of the ions with background gas that can lead to perturbation of the states and to ions trading places. Atomic qubit coherence can be improved by better stabilization of the magnetic field<sup>47</sup> and by choosing a qubit that is less sensitive to magnetic-field fluctuations<sup>48</sup>. With such improvements, higher fidelity would ensue and the coherence time of the entangled states could also be lengthened.

In summary, we use elements of quantum logic spectroscopy and coherent manipulation of the resulting pure quantum states to create and characterize entanglement between long-lived electronic states of a  $^{40}$ Ca<sup>+</sup> atom and rotational states of a  $^{40}$ CaH<sup>+</sup> molecular ion, trapped together in the same potential well. We demonstrate entanglement between an atomic qubit of frequency 411.0 THz (729 nm) and molecular rotational qubits, connected by transitions of frequencies at either

13.4 kHz or 855 GHz, establishing the suitability of molecules for quantum state transduction between qubits of very different frequencies. We observe fidelities of the entangled states of 0.87(3) and 0.76(3), respectively. Our experimental approach is suitable for a wide range of molecular ions, offering a broad selection of qubit frequencies and properties. In particular, stimulated Raman transitions can also be driven in symmetric diatomic molecules, which have no permanent electric dipole moment and could provide qubit coherence times longer than a few minutes. This work shows that entanglement involving the quantum states of a molecule is feasible and offers versatility that may be useful for a range of applications.

### **Online content**

Any methods, additional references, Nature Research reporting summaries, source data, extended data, supplementary information, acknowledgements, peer review information; details of author contributions and competing interests; and statements of data and code availability are available at https://doi.org/10.1038/s41586-020-2257-1.

- Chou, C.-w. et al. Preparation and coherent manipulation of pure quantum states of a single molecular ion. *Nature* 545, 203–207 (2017).
- Bermudez, A. et al. Assessing the progress of trapped-ion processors towards fault-tolerant quantum computation. *Phys. Rev. X* 7, 041061 (2017).
- Chou, C.-w. et al. Frequency-comb spectroscopy on pure quantum states of a single molecular ion. Science 367, 1458–1461 (2020).
- Ballance, C. J., Harty, T. P., Linke, N. M., Sepiol, M. A. & Lucas, D. M. High-fidelity quantum logic gates using trapped-ion hyperfine qubits. *Phys. Rev. Lett.* **117**, 060504 (2016).
- Gaebler, J. P. et al. High-fidelity universal gate set for <sup>9</sup>Be<sup>+</sup> ion qubits. Phys. Rev. Lett. 117, 060505 (2016).
- Levine, H. et al. High-fidelity control and entanglement of Rydberg-atom qubits. *Phys. Rev. Lett.* **121**, 123603 (2018).
- Bernien, H. et al. Probing many-body dynamics on a 51-atom quantum simulator. Nature 551, 579–584 (2017).
- Zhang, J. et al. Observation of a many-body dynamical phase transition with a 53-qubit quantum simulator. Nature 551, 601–604 (2017).
- McConnell, R., Zhang, H., Hu, J., Ćuk, S. & Vuletić, V. Entanglement with negative Wigner function of almost 3,000 atoms heralded by one photon. *Nature* 519, 439–442 (2015).
- Bohnet, J. G. et al. Quantum spin dynamics and entanglement generation with hundreds of trapped ions. Science 352, 1297–1301 (2016).
- Luo, X.-Y. et al. Deterministic entanglement generation from driving through quantum phase transitions. Science 355, 620–623 (2017).
- Omran, A. et al. Generation and manipulation of Schrödinger cat states in Rydberg atom arrays. Science 365, 570–574 (2019).
- DeMille, D. Quantum computation with trapped polar molecules. Phys. Rev. Lett. 88, 067901 (2002).
- 14. Kozyryev, I. & Hutzler, N. R. Precision measurement of time-reversal symmetry violation with laser-cooled polyatomic molecules. *Phys. Rev. Lett.* **119**, 133002 (2017).
- Cairncross, W. B. et al. Precision measurement of the electron's electric dipole moment using trapped molecular ions. *Phys. Rev. Lett.* **119**, 153001 (2017).
- Altuntaş, E., Ammon, J., Cahn, S. B. & DeMille, D. Demonstration of a sensitive method to measure nuclear-spin-dependent parity violation. *Phys. Rev. Lett.* **120**, 142501 (2018).
- ACME Collaboration. Improved limit on the electric dipole moment of the electron. Nature 562, 355–360 (2018).
- Safronova, M. S. et al. Search for new physics with atoms and molecules. *Rev. Mod. Phys.* 90, 025008 (2018).
- Moses, S. A., Covey, J. P., Miecnikowski, M. T., Jin, D. S. & Ye, J. New frontiers for quantum gases of polar molecules. *Nat. Phys.* 13, 13–20 (2017).
- Liu, L. R. et al. Building one molecule from a reservoir of two atoms. Science 360, 900–903 (2018).
- 21. Truppe, S. et al. Molecules cooled below the Doppler limit. Nat. Phys. 13, 1173–1176 (2017).
- 22. Ospelkaus, S. et al. Controlling the hyperfine state of rovibronic ground-state polar molecules. *Phys. Rev. Lett.* **104**, 030402 (2010).
- Reinaudi, G., Osborn, C. B., McDonald, M., Kotochigova, S. & Zelevinsky, T. Optical production of stable ultracold <sup>88</sup>Sr<sub>2</sub> molecules. *Phys. Rev. Lett.* **109**, 115303 (2012).
  Park LW Will S & & Zvierlein M W Ultracold dinolar gas of fermionic <sup>23</sup>Na<sup>40</sup>K
- Park, J. W., Will, S. A. & Zwierlein, M. W. Ultracold dipolar gas of fermionic <sup>23</sup>Na<sup>40</sup>K molecules in their absolute ground state. *Phys. Rev. Lett.* **114**, 205302 (2015).
  Yan, B. et al. Observation of dipolar spin-exchange interactions with lattice-confine
- Yan, B. et al. Observation of dipolar spin-exchange interactions with lattice-confined polar molecules. *Nature* 501, 521–525 (2013).
- Hu, M.-G. et al. Direct observation of bimolecular reactions of ultracold KRb molecules. Science 366, 1111–1115 (2019).
- Cheuk, L. W. et al. Observation of collisions between two ultracold ground-state CaF molecules. Preprint at http://arxiv.org/abs/2002.00048 (2020).
- Yang, H. et al. Observation of magnetically tunable Feshbach resonances in ultracold <sup>23</sup>Na<sup>40</sup>K + <sup>40</sup>K collisions. Science 363, 261–264 (2019).
- Biesheuvel, J. et al. Probing QED and fundamental constants through laser spectroscopy of vibrational transitions in HD<sup>+</sup>. Nat. Commun. 7, 10385 (2016).
- Alighanbari, S., Hansen, M. G., Korobov, V. I. & Schiller, S. Rotational spectroscopy of cold and trapped molecular ions in the Lamb-Dicke regime. *Nat. Phys.* 14, 555–559 (2018).

- 31. Schmidt, P. O. et al. Spectroscopy using quantum logic. Science 309, 749-752 (2005).
- 32. Wolf, F. et al. Non-destructive state detection for quantum logic spectroscopy of molecular ions. *Nature* **530**, 457-460 (2016).
- Sinhal, M., Meir, Z., Najafian, K., Hegi, G. & Willitsch, S. Quantum non-demolition state detection and spectroscopy of single trapped molecules. Science 367, 1213–1218 (2020).
- Hudson, E. R. & Campbell, W. C. Dipolar quantum logic for freely rotating trapped molecular ions. *Phys. Rev. A* 98, 040302 (2018).
- Ni, K.-K., Rosenband, T. & Grimes, D. D. Dipolar exchange quantum logic gate with polar molecules. *Chem. Sci.* 9, 6830–6838 (2018).
- Kippenberg, T. J. & Vahala, K. J. Cavity optomechanics: back-action at the mesoscale. Science 321, 1172–1176 (2008).
- Schuster, D. I., Bishop, L. S., Chuang, I. L., DeMille, D. & Schoelkopf, R. J. Cavity QED in a molecular ion trap. *Phys. Rev. A* 83, 012311 (2011).
- Campbell, W. C. & Hudson, E. R. Dipole-phonon quantum logic with trapped polar molecular ions. Preprint at http://arxiv.org/abs/1909.02668 (2019).
- Leibfried, D. et al. Creation of a six-atom 'Schrödinger cat' state. Nature 438, 639–642 (2005).
- Rugango, R. et al. Sympathetic cooling of molecular ion motion to the ground state. New J. Phys. 17, 035009 (2015).
- Sackett, C. A. et al. Experimental entanglement of four particles. Nature 404, 256–259 (2000).

- Ding, S. & Matsukevich, D. N. Quantum logic for the control and manipulation of molecular ions using a frequency comb. New J. Phys. 14, 023028 (2012).
- Leibfried, D. Quantum state preparation and control of single molecular ions. *New J. Phys.* 14, 023029 (2012).
- Roos, C. F. et al. Nonlinear coupling of continuous variables at the single quantum level. Phys. Rev. A 77, 040302 (2008).
- Nie, X. R., Roos, C. F. & James, D. F. V. Theory of cross phase modulation for the vibrational modes of trapped ions. *Phys. Lett. A* 373, 422–425 (2009).
- Bartels, A., Oates, C. W., Hollberg, L. & Diddams, S. A. Stabilization of femtosecond laser frequency combs with subhertz residual linewidths. *Opt. Lett.* 29, 1081–1083 (2004).
- Merkel, B. et al. Magnetic field stabilization system for atomic physics experiments. Rev. Sci. Instrum. 90, 044702 (2019).
- Langer, C. et al. Long-lived qubit memory using atomic ions. Phys. Rev. Lett. 95, 060502 (2005).

Publisher's note Springer Nature remains neutral with regard to jurisdictional claims in published maps and institutional affiliations.

© The Author(s), under exclusive licence to Springer Nature Limited 2020

## Article

### Methods

### Atomic-state manipulation and detection

We apply laser cooling to <sup>40</sup>Ca<sup>+</sup> only, using lasers that are near-resonant with atomic transitions to sympathetically cool all motional modes of the two-ion crystal. We perform Doppler cooling of <sup>40</sup>Ca<sup>+</sup> with laser light at 397 nm driving the transition between the  $S_{1/2}$  and  $P_{1/2}$  states, and use lasers at 866 nm and 854 nm to repump from the metastable  $D_{3/2}$  and  $D_{5/2}$  states, respectively. See Fig. 1 for a schematic layout of the beam lines, with blue short-dashed arrows depicting the 397-nm beams and pink long-dashed arrows depicting the 854-nm and 866-nm beams. After Doppler cooling, which cools all motional modes, we prepare the axial modes (modes parallel to the direction connecting the equilibrium positions of the two ions) near their ground state by electromagnetically induced-transparency cooling49 and sideband cooling. To drive sideband transitions on the out-of-phase axial mode M, we apply a 729-nm pulse with a duration of 45 µs, well within the qubit coherence time of the atom, during both cooling and creating entangled states. We also apply sideband cooling on the out-of-phase radial modes<sup>50</sup>, along two directions perpendicular to the axial mode and to each other. The out-of-phase radial modes must be cooled close to the ground state to minimize frequency shifts and motional decoherence in the axial out-of-phase mode caused by nonlinear coupling between the radial and axial modes<sup>44,45</sup>.

During fluorescence detection, we apply a near-resonant 397-nm laser to the  $^{40}Ca^+$  atom driving the transitions between levels in the  $S_{1/2}$  and  $P_{1/2}$  manifolds together with an 866-nm laser to repump from the  $D_{3/2}$  states. The photons scattered by the atom are directed to a photomultiplier tube (PMT) in the setup. On average, over an 85- $\mu$ s detection window, the PMT registers approximately 20 counts for the  $|S\rangle$  state and <0.5 counts for the  $|D\rangle$  state.

# Molecular-state preparation and detection, Raman transitions and parity measurement of $|\psi_{\rm h}\rangle$

To prepare the molecule in  $|-3/2\rangle$ , we start with the  $|D\rangle$  state for the atom, cool the motional mode M close to  $|0\rangle_M$  and excite it ideally to  $|1\rangle_M$  with a  $\pi$  pulse on the atomic sideband implementing  $|D\rangle|0\rangle_M \rightarrow |S\rangle|1\rangle_M$ . We then apply a  $\pi$  pulse on the molecular sideband that drives  $|-5/2\rangle|1\rangle_M \rightarrow |-3/2\rangle|0\rangle_M$ , followed by a  $\pi$  pulse on the atomic sideband  $|S\rangle|1\rangle_M \rightarrow |D\rangle|0\rangle_M$ , which does not affect  $|S\rangle|0\rangle_M$ . Subsequent atomic-state detection projects the molecular state to  $|-3/2\rangle$  with high probability if the detection outcome is  $|S\rangle$ . This sequence can be repeated while alternating with a sequence preparing  $|-5/2\rangle$ , until the confidence level for the molecular state being  $|-3/2\rangle$  is above a preset threshold.

Detecting whether the molecule is in the  $|-3/2\rangle$  state is achieved by preparing the atom and the motional mode M in  $|D\rangle|0\rangle_M$ , applying a  $\pi$  pulse on the molecular sideband  $|-3/2\rangle|0\rangle_M \rightarrow |-5/2\rangle|1\rangle_M$ , then a  $\pi$  pulse on the atomic sideband  $|D\rangle|1\rangle_M \rightarrow |S\rangle|0\rangle_M$  (which leaves  $|D\rangle|0\rangle_M$  unchanged), followed by an atomic-state detection. A detection outcome  $|S\rangle$  indicates that the molecule is in the  $|-3/2\rangle$  state. The detection outcome  $|D\rangle$  is attributed to the molecule being in another molecular qubit state.

To drive Raman sideband transitions and implement  $|\Psi_0\rangle \Rightarrow |\Psi_i\rangle$ , we apply a 1,051-nm laser pulse with smooth 300-µs rising and falling edges and a plateau with duration of 162.5 µs to avoid sharp pulse edges with increased frequency components driving other molecular transitions off-resonantly.

The spectrum of the optical-frequency comb has a full-width at half-maximum of approximately 20 nm around a centre wavelength of -850 nm and a repetition rate of  $f_{rep} \approx 80$  MHz. For stimulated Raman transitions driven with optical-frequency-comb beams, we split the comb laser output into two different beams and control their frequency and phase differences using AOMs (Fig. 1), with the same drive frequency  $f_{AOM}$  but with opposite diffraction orders. The AOMs allow us

to scan the frequency difference  $2f_{AOM}$  of the beams over a range that exceeds the repetition rate. The comb is far off-resonance from any electronic transition in the molecule, but stimulated Raman transitions at frequency  $f_{Raman}$  can be driven simultaneously by all pairs of comb teeth (one comb tooth from each beam for every pair) with matching frequency difference  $f_{Raman} = |Nf_{rep} - 2f_{AOM}|$ , where *N* is an integer number with magnitude of order 10,000 (see below) and the sign depends on whether a photon is absorbed from the beam with  $\sigma^-$  or  $\pi$  polarization<sup>3</sup>.

In the parity analysis for  $|\psi_h\rangle$  we need to apply a  $\pi/2$  pulse with the frequency comb, which has frequency components close to the  $D_{5/2} \leftrightarrow P_{3/2}$  transition of <sup>40</sup>Ca<sup>+</sup>. To avoid affecting the state of the atom with this pulse, we apply sideband  $\pi$  pulses on the atom mapping  $|D\rangle|O\rangle_M \Rightarrow |S\rangle|1\rangle_M$  to hide the atomic population in  $|S\rangle$  before the comb pulse and  $|S\rangle|1\rangle_M \Rightarrow |D\rangle|O\rangle_M$  afterwards for the population measurements.

#### Statistics for entangled-state analyses

To determine the fidelity for the realization of  $|\psi_{j}\rangle$ , we perform parity measurements with  $\phi_{a} = \frac{\pi}{6} \times \{0, 1, 2, ..., 11\}$  and number of trials  $\{246, 39, 115, 106, 92, 83, 114, 62, 64, 67, 150, 50\}$ , respectively. To determine the fidelity of the experimentally prepared  $|\psi_{h}\rangle$ , we perform parity measurements with  $\phi_{a} = \frac{\pi}{5} \times \{0, 1, 2, ..., 9\}$  and number of trials  $\{98, 37, 132, 74, 141, 63, 52, 35, 84, 71\}$ , respectively. The variation in the number of trials is the result of repeating the experimental sequence with the same parameters including  $\phi_{a}$  after we confirm that the molecular state is heralded in the initial state of  $|-3/2\rangle$ . After each repetition, we check whether the molecule remains in the desired manifold of  $\{|-3/2\rangle, |-5/2\rangle\}$ , where we design the verification measurement so that a positive result brings the molecule back to the  $|-3/2\rangle$  state. If the molecule has left the  $\{|-3/2\rangle, |-5/2\rangle\}$  manifold, we randomly draw a new value of  $\phi_{a}$  from the list for the next time the molecular state is heralded in  $|-3/2\rangle$ .

# Determination of the $^{40}CaH^+|2\rangle\equiv|2,-3/2,-\rangle\leftrightarrow|0\rangle\equiv|0,-1/2,-\rangle$ transition frequency

The transition frequency between the high-frequency qubit states  $|2, -3/2, -\rangle$  and  $|0, -1/2, -\rangle$  explored in this work is determined in a spectroscopy sequence in which the molecule is prepared in the state  $|2, -3/2, -\rangle$ , followed by a comb Raman pulse that transfers the population to  $|0, -1/2, -\rangle$  when  $|Nf_{rep} - 2f_{AOM}|$  is near resonance with the transition (see also ref.<sup>3</sup>). The molecular population in  $|2, -3/2, -\rangle$  is checked after the comb Raman pulse. Absence of population in the state is attributed to populating the  $|0, -1/2, -\rangle$  state, because we cannot directly detect this state as in ref.<sup>3</sup>. We trace out the transition lineshape-that is, the transition probability as a function of  $f_{AOM}$ -by repeating the sequence to build up statistics while varying  $f_{\rm AOM}$ . To determine the absolute transition frequency, one needs to find the integer N. This is accomplished by measuring the change in frequency  $\Delta f_{AOM}$  that needs to be applied to  $f_{AOM}$  to drive the same transition when  $f_{rep}$  is changed by  $\Delta f_{rep}$ . Specifically, to maintain  $Nf_{rep} - 2f_{AOM} = N(f_{rep} + \Delta f_{rep}) - 2(f_{AOM} + \Delta f_{rep})$  $\Delta f_{AOM}$ ), we arrive at  $N = \frac{2\Delta f_{AOM}}{\Delta f_{rep}}$ . The integer N is determined in this way to be 10,825 for  $f_{AOM} \approx$  165.0 MHz and  $f_{rep} \approx$  79.0 MHz, and  $f_{\text{Raman}} \approx 854.8 \text{ GHz}$ . Combined with the experimentally determined rotational constant (~142.5 GHz)<sup>3</sup>, this confirms that the observed transition is between the J = 0 and J = 2 rotational manifolds.

### **Data availability**

The data that support the findings of this work are available from the corresponding author upon reasonable request.

### **Code availability**

The computer code used to analyse the data is available from the corresponding author upon reasonable request.

- 49. Roos, C. F. et al. Experimental demonstration of ground state laser cooling with electromagnetically induced transparency. *Phys. Rev. Lett.* **85**, 5547–5550 (2000).
- Roos, Ch. et al. Quantum state engineering on an optical transition and decoherence in a Paul trap. Phys. Rev. Lett. 83, 4713–4716 (1999).

Acknowledgements We thank J. Du, J. J. Bollinger and A. L. Collopy for reading and providing feedback on this manuscript, and C. Kurz for help on the experimental setup. This work was supported by the US Army Research Office (grant number W911NF-19-1-0172). Y.L. acknowledges support from the National Key R&D Program of China (grant number 2018YFA0306600), the National Natural Science Foundation of China (grant number 11974330) and Anhui Initiative in Quantum Information Technologies (grant number AHY050000).

Author contributions Y.L., C.-w.C., D.R.L. and D.L. conceived and designed the experiments and contributed to the development of experimental methods and pulse sequences. C.-w.C., D.R.L. and D.L. developed components of the experimental apparatus. Y.L. collected and analysed the data. Y.L., C.-w.C. and D.L. wrote the manuscript. All authors provided suggestions for the experiments, discussed the results and contributed to the editing of the manuscript.

Competing interests The authors declare no competing interests.

#### Additional information

Correspondence and requests for materials should be addressed to Y.L. Peer review information Nature thanks Lawrence Cheuk, Barak Dayan and the other, anonymous, reviewer(s) for their contribution to the peer review of this work. Reprints and permissions information is available at http://www.nature.com/reprints.